


AGRICULTURE WORKS HARD FOR

► OZAUKEE COUNTY

Family-owned farms, food processors and agriculture-related businesses generate thousands of jobs and millions of dollars of economic activity for Ozaukee County, while contributing to local income and tax revenues.


Agriculture's annual impact:



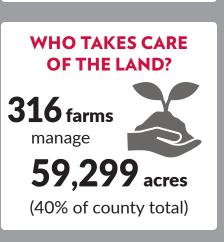












THE AGRICULTURE SECTOR BENEFITS THE ENTIRE COUNTY

Ozaukee County agriculture features both traditional and large dairy operations along with a complement of grain and forage crops. In addition, the horticultural, nursery, and direct marketing sectors continue to be strong in size and economic impact. Located adjacent to Lake Michigan and directly north of Milwaukee County, Ozaukee County has a continuing growth of services as well as operations directly marketing their products to metro Milwaukee consumers.

Did you know?

OZAUKEE COUNTY IS

No. 13 in Wisconsin's fruit, nuts & berries industry





The University of Wisconsin–Madison Division of Extension is part of the local and statewide network of organizations and agencies that support Wisconsin's \$104.8 billion agriculture industry. Extension helps enhance the economic impact of agriculture by providing research-based information that increases farm profitability, improves food safety, reduces environmental impacts and expands agribusiness networks.

For more information, please contact:

UW-Madison Extension Ozaukee County 121 W. Main Street, Rm 33 Port Washington, WI 53074

262-284-82888

ozaukee.extension.wisc.edu

Copyright © 2019 by the Board of Regents of the University of Wisconsin System doing business as the University of Wisconsin-Madison Division of Extension. All rights reserved. An EEO/AA employer, the University of Wisconsin-Madison Division of Extension provides equal opportunities in employment and programming, including Title VI, Title IX, and ADA requirements.

Support for this work was provided by the University of Wisconsin–Madison Division of Extension, Dairy Farmers of Wisconsin and the Wisconsin Department of Agriculture, Trade and Consumer Protection (DATCP). Economic data (2017) provided by: Steven C. Deller, Professor, Department of Agriculture and Applied Economics, University of Wisconsin–Madison and Community Development Specialist, UW–Madison Division of Extension. Additional data was drawn from the USDA 2017 Census of Agriculture. Publication production was completed through a collaboration of the Division of Extension Natural Resources Institute and the Division of Extension Office of Communications and Stakeholder Engagement.

Produced in cooperation with Dairy Farmers of Wisconsin, Wisconsin Department of Agriculture, Trade and Consumer Protection and Wisconsin Farm Bureau.





